

A User's Guide to Our Social Look, Feel, and Voice

Our Content



 $\bigcirc 1$

Why Social?

In this day and age, social media is crucial for a successful digital marketing strategy. It's a convenient way to inform and engage with prospects.

Not only that, it's one of the most effective ways to broadcast your brand image and make an impression on untapped markets. This is where the social media playbook comes into play - with a best practices guide, we can own our social media handles and cultivate leads.

Goals

- **1** Promote What You Do
- 2 Build Trust
- **3** Stay Connected
- 4 Grow Your Reputation
- **5** Know Your Audience





Greation Strategies



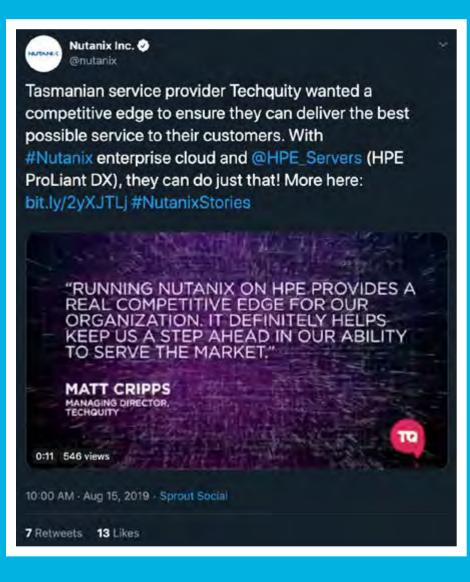


02 Content Creation Strategies

Use testimonies or case studies

Testimonies establish trust and credibility with Nutanix. When they see that others have found success in using our solutions, they will be more interested in taking the same steps to find the same success.

Tweet Example



Emphasize the value of solutions

It's important to mention the kind of value prospects would get if they were to choose Nutanix solutions. How are these solutions going to benefit prospects? Why should they invest in us? Customization, speed, and security are some of our strongest points - so it would be ideal to build content around these topics.

Tweet Example





02 Content Creation Strategies

Include hard data

Quantitative or measurable results are very important; if prospects are able to grasp how much return or value they can get from investing in Nutanix solutions, they will be more motivated to pick us.

Tweet Example



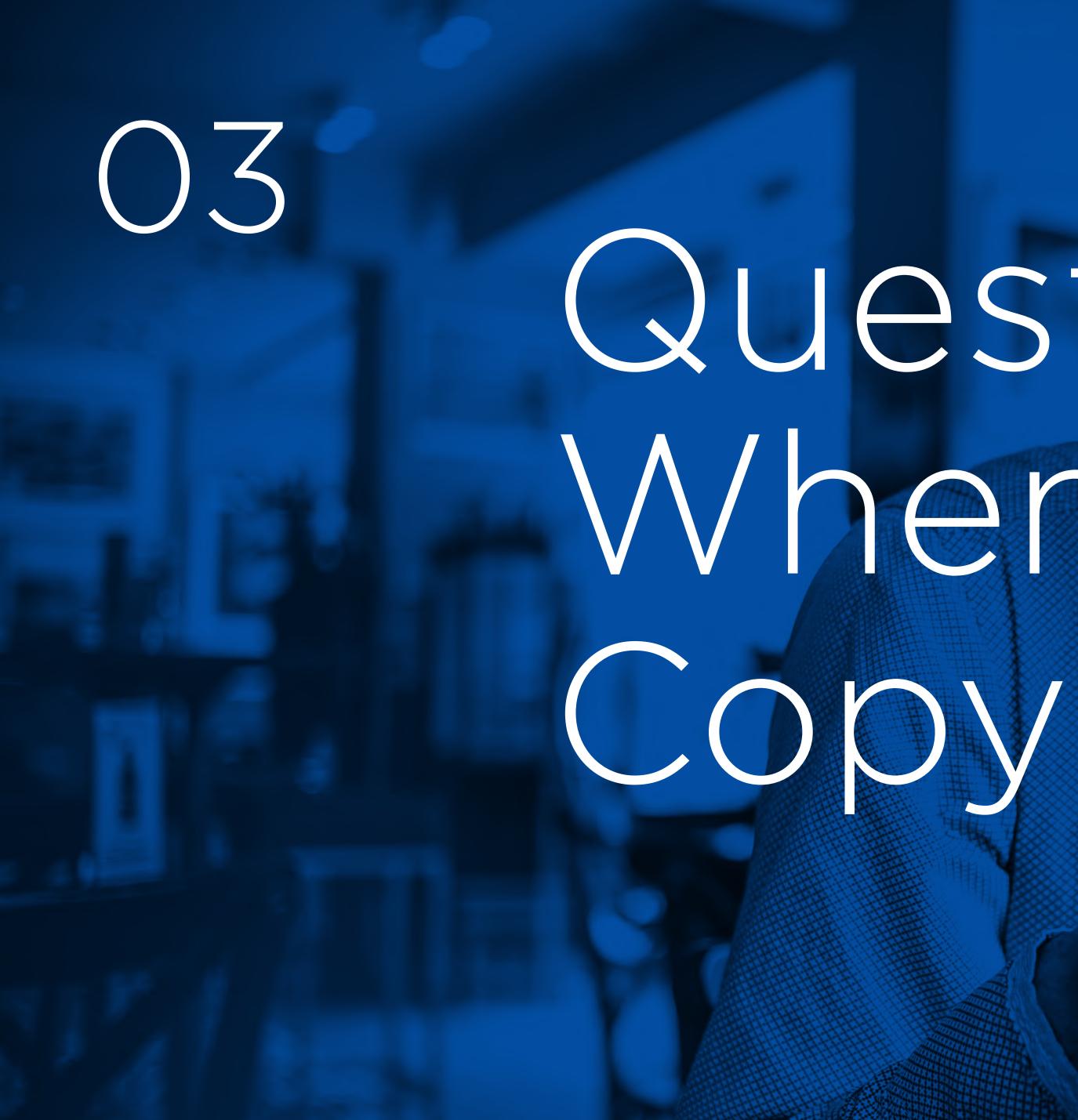
Touch on vision and direction

Posts regarding the CEO's input are a good way to touch on the company's direction and goals. Prospects will feel more secure knowing that the company is headed in the right direction. This is also a good way for prospects to gauge whether their ideas/values/goals align with the company's.

Tweet Example







Questions When Writing





03 Questions When Writing Copy

Think about the following questions

How ar to bene
Aside f
deliver
Practic
that we
to trust

are Nutanix solutions going nefit prospects?

from selling our product, how can we r value to prospects? (eBooks, Best ces Guides, Webinars, etc.) By showing re're well-informed, they may be able st us more.

Tone

Informative Playful Helpful Honest Empowering





RULES of Social





O4 General Rules of Social Media

Stay consistent

Post daily except for weekends.

Adhere to branding strategies; stick with font and color guidelines to ensure that our brand conveys the right image. Determine who your audience is and curate content that they would want to see and engage with.

Be genuine, honest and transparent

We want to share what our plans are as a company as honestly and transparently as possible.

The more prospects know about our plans, the more comfortable and trusting they will be.

Engage with prospects

Like, comment, follow, reshare, and engage accordingly with prospects who reach out to us via social media platforms.

We want to make sure that their questions, concerns, or feedback are heard. This also helps us understand what we can improve on as a company.

Maintain a professional image

While we want to embody a fun and youthful company culture, we want to make sure that we remain professional.

If you have to question the appropriateness of the content you're creating, it's best to scrap it.



O4 General Rules of Social Media

Understand social media optimization

Not every social media platform is the same.

While they are very similar, it's important to distinguish between what you can and can't do. Optimize your graphics and character limits accordingly to maximize reach.

Keep track of metrics and performance

Check back weekly to see how published posts are doing.

Tracking engagement will help us understand how strongly our audience resonates with our content. This will essentially refine and improve our social media strategy.

Include hashtags

Put hashtags in social posts so we can track their performance.





Graphic Content Creation



05 Graphic Content Creation Strategy

Adhere to brand guidelines

Consistency is key.

We want to stick to our brand colors, fonts, and overall to ensure that our company maintains its image. As long as brand guidelines are met, you can have fun with the designs.

Create something attention-grabbing

Keep it simple.

A simple design with bold text in the center is often attention-grabbing, especially if you incorporate bright colors into the design. The graphics are what people will see first, so it's important to grab their attention so they can eventually read the copy.

Switch it up

Stay creative.

Adhering to brand guidelines doesn't mean you have to give up your creativity and imagination. There are tons of pre-made Canva templates that you can use to create social graphics - have fun with it and switch up the designs.



 $\mathbf{06}$

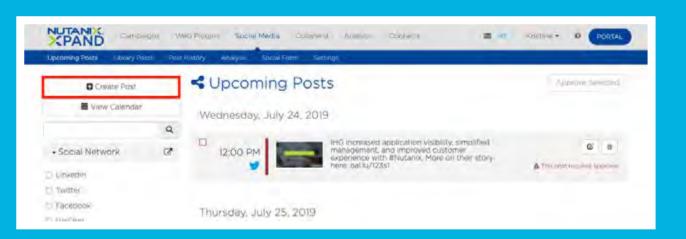
SINC XPAND Sociales Function

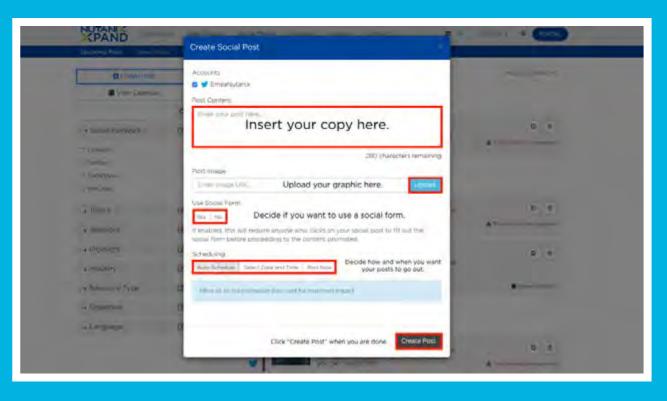




06 How to Use XPAND Social Function

Posting your own Social Media content





Open XPAND

Insert your social media copy and graphic.

Social Form promoted.

Scheduling

Decide how and when you want your posts to go out. Auto-scheduling will publish your post for maximum impact. You can also select your own date and time or post immediately.

Go to Social Media > Upcoming Posts > Create Post.

Decide if you want to use a Social Form. If enabled, this will require anyone who clicks on your social post to fill out the social form before proceeding to the content



06 How to Use XPAND Social Function

Library Posts

Create Post		 Library Posts 	
	Q	Nutanix One-Click Application Management Can Help Power	•
 Social Network 	ß	Your Clinical and IT Applications: oal/u/123s1	
Linkedin Twitter Facilbook		Nutanix HCI software platform is a healthcare industry hist within the MEDITECH ecosystem. Learn now Nutanix is simplifying healthcare if here: palau/125s1	
Wetnar			
Topics	ď	Simplify Your Infrastructure for Clinical and iT Workloads with Nutanix One-Click Application Management. oal/u/(23s)	•
Solutions	3		
Products	ø	MEDITECH's infrastructure requirements: ballw/123s1	+
Industry	ß		
Resource Type	e	Nutarix HCI for MEDITECH simplifies infrastructure for clinical and IT workbads with one-click app management Learn more here; oallu//21st	
Objective	C.	Achieve operational efficiency in your healthcare pro with	
Language	C.	Nutanix HCI (ballu/123s1	

Open XPAND

Getting started with Library Posts.

Library Posts are a compilation of curated content that can be customized and published at any time. Get started by clicking on the "+" button on the right side of each social post.

Post Content and Post Image.

Similar to creating your own post, you have your Post Content and Post Image - these will already be prepared for you since they are premade. Feel free to change up the content to your preference.

- **1. Social Account**
- 2. Social Form

Go to Social Media > Library Posts.

Select which social platform you want to post to (Twitter, Linkedin, Facebook).

Decide if you want to use a Social Form. If enabled, this will require anyone who clicks on your social post to fill out the social form before proceeding to the content promoted.

3. Scheduling

Decide how and when you want your posts to go out. Auto-scheduling will publish your post for maximum impact. You can also select your own date and time - or post immediately.

4. Approve

Click "Approve" when you are done.



06 How to Use XPAND Social Function

Social Media settings

Decoming Putts Library P	loste most insta	y Anayse Social Form	lede pi		
Create Post	<	Library Post	5		
	٩	Nutanix One			
Social Network	C	Your, Clinical	•		
C Linekaln C Twater Facebook Wechas	1	Nutarix HCl Within the M simplifying h			
. Topics	C	with Nutana and M/12851			
. Solutions	8				
· Products	C'	Nutánia Ente MEDITECHY	erprise Cloud III the idea Infrastructure requirem	solution to address ints: oal 1u/123s1	
lopics Business insights		Auto-Publish	Requires: Approval	Ignore	
				_	
NEKT		Auto-Publish	Réquires Approval	Ignore	
Nutanix Blog		Auto-Publish	Requires Approval	Ignore	
Product Information		Auto-Publish	Requires Approval	ignore	
Promotions		Auto-Publish	Requires Approval	Igniore	
Solutions		Auto-Publish	Requires Approva)	Ignorit	
Success Story		Auto-Publish	Requires Approval	ignore	
Thought Leadership		Auto-Publish	Requires Approval	Ignore	
Social Stream: N	lutanix Ge	erman			
Tapics					
Business insights		Auto-Publish	Requires Approval	(grach)	
NEXT		Auto-Publish	Requires Approval	Ignoré	
Nutanix Blog		Auto-Publish	Requires Approval	Ignore	
Product Information		Aute-Publish	Requires Approval	Ignors	
Promotions		Auto-Putrish	Requires Approval	Igniorit	
Solutions		Auto-Publish	Requires Approval	ignore	
Success Story		Auto-Publish	Requires Approval	tignicinė.	
Thought Leadership		Auto-Publish			

Open XPAND Go to Social Media > Settings.

Link your social media accounts. Click on "Add Account" and select which platform you would like to connect.

Manage your social streams by turning them on or off.

You can also decide which topics you would like to publish by selecting from "Auto-Publish," "Requires Approval," and "Ignore."

- 1. Auto-Publish
- 2. Requires Approval
- 3. Ignore

Publish any posts related to this topic.

Posts related to this topic require your approval.

Do not publish posts related to this topic.





Next Steps

Start utilizing Social Media with Nutanix

When you're ready to access the power of XPAND, Nutanix is here to serve as your trusted partner. Contact us to learn more and find out how we can help you and your business today.